## People Praise Jesus

**SPRING UNIT 4:** Jesus is Alive & Loves Me

## **BIBLE VERSE:**

"If you confess with your mouth, 'Jesus is Lord' and believe in your heart God raised Him from the dead, you will b saved." Romans 10:9

GOD'S WORD & ME (BOTTOM LINE:)
I can praise Jesus and show my love for Him.



## Matthew 21:1-11

## **Tell the Story**

Open your Bible to Matthew 21. Tell the story using the pictured motions (keywords in bold) or show Bible Story 40 pictures.

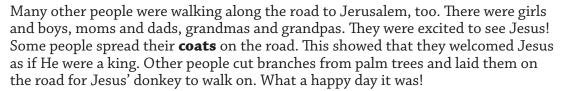
When have you sung a song to someone? Listen to our Bible story to hear about a time people sang a song to Jesus.



What a happy day it was! Jesus and His friends were going to the Temple in the big city of Jerusalem. On the way, Jesus stopped. He said to His friends, "There is a little **donkey** in the town. Untie it and bring it to Me."



Jesus' friends did just as He asked them. They found the donkey and brought it back to Jesus. Jesus climbed on the donkey's back and began riding to the big city. Clippety-clop, clippety-clop went the donkey's feet. Jesus' friends **walked** along the road with Him.







Some people ran ahead to tell others, "Jesus is coming! JESUS is coming!" And even MORE people came to see Jesus. They laughed and sang. They shouted, "Hosanna! Hosanna!" (Hosanna means "please save us" and was shouted to praise someone.)



It was a wonderful day in the big city of Jerusalem! The children **praised** Jesus. The moms and dads praised Jesus. The grandparents praised Jesus. EVERYONE who loved Jesus praised Him by singing happy songs to Jesus.





Puzzle 53
-----------

How many of each object can you count in this picture? Write the number in the box.





People praised and welcomed Jesus when He came to Jerusalem.

We can praise Jesus and show our love for Him, too. Our Bible says, "Sing praises to the Lord" (Psalm 9:11).



How many s are **on** the road?\_\_\_\_\_

How many s are **off** the road?\_\_\_\_\_

How many s are **above** people's heads?\_

Make 2 praise banners from the picture. Cut out the picture and then cut it from corner to corner. Tape each piece to a straw and

